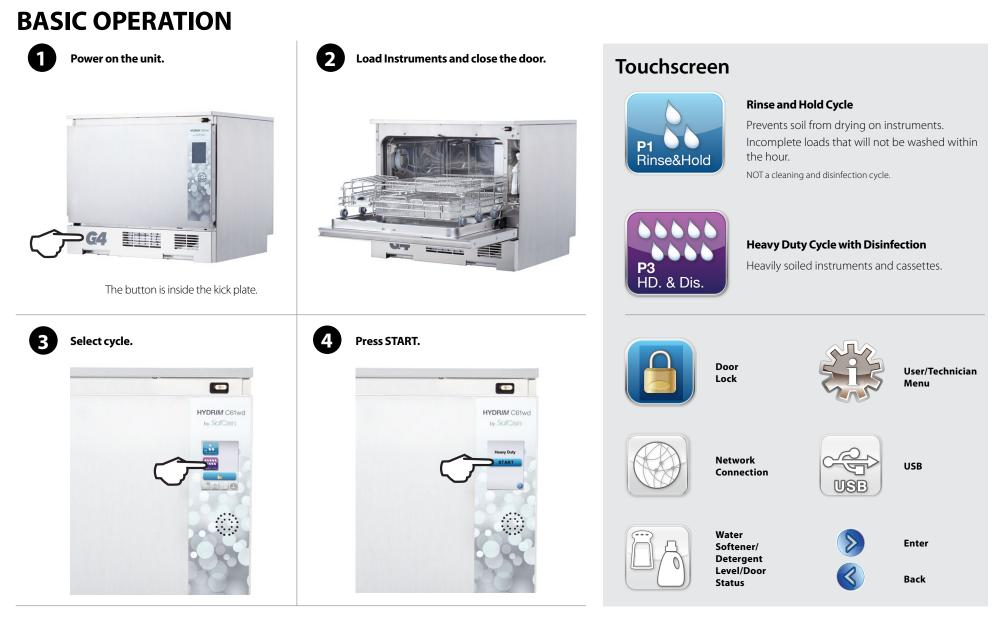
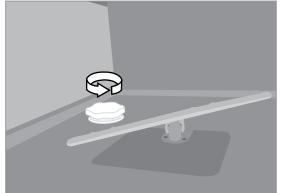
SciCan HYDRIM C61WD G4 Quick Reference Guide



Refilling the Water Softener Salt Reservoir



- 1. Unscrew lid.
- Fill to the top (max. 0.5 kg / 1.1 lbs.) 2.
- Screw lid on tightly. 3.
- Run a complete cycle, with no instruments. 4.

IMPORTANT!

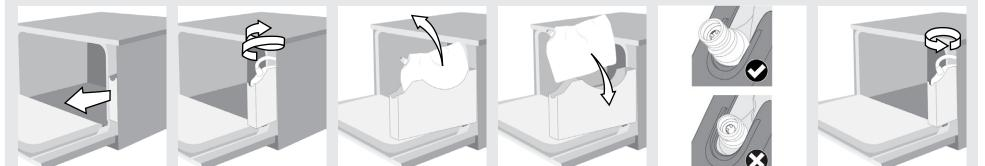
If the salt container is being filled for the first time, it MUST be filled with at least 1 litre of water before adding the salt.

Only tablet salt should be used in the softening unit. Fine grained salt such as table salt should NOT be used as it could clog the unit.

If salt was spilled while refilling, run a cleaning cycle. The water softener salt is also available from SciCan. Please contact your local dealer.

Replacing the HIP Cleaning Solution

Check your Operator's Manual for more details.



Cleaning the Chamber

Pour 0.5L of vinegar or citric acid-based instrument neutralizer into the chamber and follow these steps:



IMPORTANT! Do a Chamber Cleaning cycle every 25 cycles. Failure to clean the chamber can promote corrosion.

Recommended precautionary measures with regard to safe handling of HIP solution:

- Wear undamaged surgical gloves and eye protection.
- After handling the product, remove and dispose of the gloves and wash hands prior to removing eye protection.

TROUBLESHOOTING

Refer to Operator's Manual for a more comprehensive list. Call for service if suggested recommendations do not resolve the error message.

CF2 Chamber Filling Failure	Check that the water hoses are not kinked
	Check that the water shut-off valves are opened
CF 40 Upper Wash Arm Stopped	Check for obstructions to rotation of upper wash arm
	Check that the holes in wash arms are not plugged
CF 41 Lower Wash Arm Stopped	Check for obstructions to rotation of lower wash arm
	Check that the holes in wash arms are not plugged
CF 42 Upper Wash Arm low RPM	Check for obstructions to rotation of upper wash arm
	Check that the holes in wash arms are not plugged
CF 41 Lower Wash Arm low RPM	Check for obstructions to rotation of lower wash arm
	Check that the holes in wash arms are not plugged

Spare Parts and Accessories

CS-HIPC-U	HIP- Ultra Cleaning Solution (8 x 750 mL)
01-112594S	Water Softener Salt
01-108305S	Water Test Kit
01-1143905	HEPA Filter

IMPORTANT!

For non-invasive medical devices, we recommend terminal sterilisation after processing in the HYDR/M C61WD G4 according to local guidelines. For invasive medical devices, such as dental handpieces, terminal sterilisation must be performed after processing in the HYDRIM C61WD G4.

COLTENE

Coltene International Dental Group

Dent4You AG Bahnhofstrasse 2 CH-9435 Heerbrugg

www.scican.com

EU +49 (0) 7561 98 343 - 0